General information about company	y
Scrip code	533676
NSE Symbol	INDOTHAI
MSEI Symbol	NOTLISTED
ISIN	INE337M01013
Name of the company	INDO THAI SECURITIES LIMITED
Whether company is SME	No
Class of Security	Equity Shares
Type of report	Quarterly
Quarter Ended / Half year ended/Date of Report (For Prelisting / Allotment)	31-03-2021
Date of allotment / extinguishment (in case Capital Restructuring selected) / Listing Date	
Shareholding pattern filed under	Regulation 31 (1) (b)
Whether the listed entity is Public Sector Undertaking (PSU)?	No



	Declara	tion			
Sr. No.	Particular	Yes/No	Promoter and Promoter Group	Public shareholder	Non Promoter- Non Public
1	Whether the Listed Entity has issued any partly paid up shares?	No	No	No	No
2	Whether the Listed Entity has issued any Convertible Securities ?	No	No	No	No
3	Whether the Listed Entity has issued any Warrants ?	No	No	No	No
4	Whether the Listed Entity has any shares against which depository receipts are issued?	No	No	No	No
5	Whether the Listed Entity has any shares in locked-in?	No	No	No	No
6	Whether any shares held by promoters are pledge or otherwise encumbered?	No	No		
7	Whether company has equity shares with differential voting rights?	No	No	No	No
8	Whether the listed entity has any significant beneficial owner?	Yes			



		Tab	ole I - Su	mmary	Statement	holding o	of specified sec	urities			
	Category	Nos. Of	No. of fully paid	No. Of Partly	Partly shares	Total nos. shares	Shareholding as a % of total no. of	Number of Voting Rights held in each class of securities (IX)			
Category (I)	of shareholder	shareholders	up equity	equity	underlying Depository	held (VII)	shares (calculated as per SCRR,	No of Voting (XIV) Rights			Total as
	(II)	(III)	shares held (IV)	shares held (V)	Receipts (VI)	= (IV)+ (V)+ (VI)	1957) (VIII) As a % of (A+B+C2)	Class eg: X	Class eg:y	Total	a % of (A+B+
(A)	Promoter & Promoter Group	18	7089047			7089047	70.89	7089047		7089047	70.89
(B)	Public	3476	2910953			2910953	29.11	2910953		2910953	29.11
(C)	Non Promoter- Non Public										
(C1)	Shares underlying DRs										
(C2)	Shares held by Employee Trusts										
	Total	3494	1000000			1000000	100	10000000		10000000	100





Table I - Summary	Statement	holding o	of specified	securities

Category of (I) sh	Category	y Shares Underlying Outstanding convertible	No. of Shares Underlying	No. Of Shares Underlying Outstanding convertible	Shareholding , as a % assuming full conversion of convertible securities (Loc	nber of ked in res (XII)	II) pledged or otherwise encumbered (XIII) held i	Number of equity shares	
(I)	shareholder (II)		Outstanding Warrants (Xi)	securities and No. Of Warrants (Xi) (a)	share capital) (XI)= (VII)+(X) As a % of (A+B+C2)	ercentage of diluted capital) (XI)= (X) As a % of As a % of % of % of	dematerialize form (XIV)			
(A)	Promoter & Promoter Group				70.89					7089047
(B)	Public				29.11					2910938
(C)	Non Promoter- Non Public									
(C1)	Shares underlying DRs									
(C2)	Shares held by Employee Trusts									
	Total				100					9999985




				No. Of	No. Of	T (1	Shareholding as a % of			g Rights held in urities (IX)	
Sr.	Category & Name of the	Nos. Of shareholders	No. of fully paid up equity	Partly paid- up	underlying Depository	Total nos. shares held (VII)	total no. of shares (calculated as	No of Voting (XIV		/) Rights	Total as a
	Shareholders (I)	(III)	shares held (IV)	equity shares held (V)	Receipts (VI)	= (IV)+ (V)+ (VI)	per SCRR, 1957) (VIII) As a % of (A+B+C2)	Class eg: X	Class eg:y	Total	% of Total Voting rights
A	Table II - Statemer	nt showing share	reholding pa	attern of	the Promoter	and Promot	ter Group	•			•
(1)	Indian										
(a)	Individuals/Hindu undivided Family	14	6593450			6593450	65.93	6593450		6593450	65.93
(d)	Any Other (specify)	4	495597			495597	4.96	495597		495597	4.96
Sub-Total (A)(1)		18	7089047			7089047	70.89	7089047		7089047	70.89
(2)	Foreign										
Total Shareholding of Promoter and Promoter Group(A)= (A)(1)+(A) (2)		18	7089047			7089047	70.89	7089047		7089047	70.89
В	Table III - Stateme	ent showing sha	areholding p	attern of	the Public sl	nareholder	1	1	1	1	
(1)	Institutions										
(3)	Non-institutions										
(a(i))	Individuals - i. Individual shareholders holding nominal share capital up to Rs. 2 lakhs.	3289	1734531			1734531	17.35	1734531		1734531	17.35
(a(ii))	Individuals - ii. Individual shareholders holding nominal share capital in excess of Rs. 2 lakhs.	20	916730			916730	9.17	916730		916730	9.17
(e)	Any Other (specify)	167	259692			259692	2.6	259692		259692	2.6
Sub-Total (B)(3)		3476	2910953			2910953	29.11	2910953		2910953	29.11

file:///C:/Users/Administrator/Desktop/Q_31.03.2021/Shareholding Pattern_31.03.2021/Shareholding Pattern Report_31.03.2021.html

Shareholding Pattern Report_31.03.2021.html											
Total Public Shareholding (B)=(B)(1)+ (B)(2)+(B) (3)		3476	2910953			2910953	29.11	2910953		2910953	29.11
С	Table IV - Stateme	able IV - Statement showing shareholding pattern of the Non Promoter- Non Public shareholder									
Total (A+B+C2)		3494	10000000			10000000	100	10000000		10000000	100
Total (A+B+C)		3494	1000000			10000000	100	10000000		10000000	100

Ta	ble II - Stat	ement show	wing shareholdi	ng pattern of the Promo	ter aı	nd Pro	mote	er Grou	ър	
Se	No. Of Shares Underlying	No. of Shares Underlying	No. Of Shares Underlying Outstanding convertible	Shareholding, as a % assuming full conversion of convertible securities (as a	Number of Locked in shares (XII)		Shar pled othe	ged or rwise ımbered	Number of equity shares held in	
Sr.	Outstanding convertible securities (X)	Outstanding Warrants (Xi)	securities and No. Of Warrants (Xi) (a)	percentage of diluted share capital) (XI)= (VII)+(X) As a % of (A+B+C2)	No. (a)	As a % of total Shares held (b)	No. (a)	As a % of total Shares held (b)	dematerialized form (XIV)	
А	Table II - State	ement showing	g shareholding patter	n of the Promoter and Promoter	Group)				
(1)	Indian									
(a)				65.93					6593450	
(d)				4.96					495597	
Sub-Total (A) (1)				70.89					7089047	
(2)	Foreign				-		-			
Total Shareholding of Promoter and Promoter Group $(A)=$ (A)(1)+(A)(2)				70.89					7089047	
В	Table III - Sta	tement showir	ng shareholding patte	rn of the Public shareholder	1	1	1	I	1	
(1)	Institutions									
(3)	Non-institution	IS								
(a(i))				17.35					1734516	
(a(ii))				9.17					916730	
(e)				2.6					259692	
Sub-Total (B) (3)				29.11					2910938	
Total Public Shareholding (B)=(B)(1)+ (B)(2)+(B)(3)				29.11					2910938	
С	Table IV - Sta	tement showir	ng shareholding patte	ern of the Non Promoter- Non Pu	ublic sl	hareholde	er	•	•	
Total (A+B+C2)				100					9999985	
Total (A+B+C				100					9999985	




		J J J J J J J J J J J J J J J J J J J	-			
)					. ,	

	1	1	1	1	-	1	1
Searial No.	1	2	3	4	5	6	7
Name of the Shareholders (I)	DHANPAL DOSHI HUF	PARAS DOSHI HUF	RAJMATI HINGED	SADHANA DOSHI	DHANPAL DOSHI	PARASMAL DOSHI	GAURAV JAIN
PAN (II)	AAAHD8236K	AADHP6360F	AAGPH6216D	ABZPD4779K	ABZPD4781D	AERPD3255P	AEVPJ8065
No. of fully paid up equity shares held (IV)	252900	159500	47400	1045000	1265000	1165900	29400
No. Of Partly paid- up equity shares held (V)							
No. Of shares underlying Depository Receipts (VI)							
Total nos. shares held (VII) = (IV)+ (V)+ (VI)	252900	159500	47400	1045000	1265000	1165900	29400
Shareholding as a % of total no. of shares (calculated as per SCRR, 1957) (VIII) As a % of (A+B+C2)	2.53	1.6	0.47	10.45	12.65	11.66	0.29
Number of Voting I	Rights held in each o	class of securities ((IX)				•
Class eg:X	252900	159500	47400	1045000	1265000	1165900	29400
Class eg:y							
Total	252900	159500	47400	1045000	1265000	1165900	29400
Total as a % of Total Voting rights	2.53	1.6	0.47	10.45	12.65	11.66	0.29
No. Of Shares Underlying Outstanding convertible securities (X)							
No. of Shares Underlying Outstanding Warrants (Xi)							
No. Of Shares Underlying Outstanding convertible securities and No. Of Warrants (Xi) (a)							



			Shareholding Pat	tern Report_31.03.2021	.html		
Shareholding , as a % assuming full conversion of convertible securities (as a percentage of diluted share capital) (XI)= (VII)+(Xi)(a) As a % of (A+B+C2)	2.53	1.6	0.47	10.45	12.65	11.66	0.29
Number of Locked	l in shares (XII)		•	•			
No. (a)							
As a % of total Shares held (b)							
Number of Shares	pledged or otherwis	e encumbered (XI	II)	•	•		
No. (a)							
As a % of total Shares held (b)							
Number of equity shares held in dematerialized form (XIV)	252900	159500	47400	1045000	1265000	1165900	29400
Reason for not pro	widing PAN						
Reason for not providing PAN							
Shareholder type	Promoter	Promoter	Promoter Group	Promoter Group	Promoter	Promoter	Promoter Group

		Inc	lividuals/Hindu ur	ndivided Fami	ly		
Searial No.	8	9	10	11	12	13	14
Name of the Shareholders (I)	VARSHA DOSHI	VIJAYA JAIN	CHANDRA SHEKHAR DOSHI	NIVYA DOSHI	NISHIT DOSHI	SARTHAK DOSHI	KUSUM DOSHI
PAN (II)	AGEPD8920C	AIZPJ5676L	ALDPD6454F	AQDPD3053D	AQDPD3054E	AQDPD3055F	BESPD9378E
No. of fully paid up equity shares held (IV)	1409850	40500	12000	62500	577000	498000	28500
No. Of Partly paid- up equity shares held (V)							
No. Of shares underlying Depository Receipts (VI)							
Total nos. shares held (VII) = (IV)+ (V)+ (VI)	1409850	40500	12000	62500	577000	498000	28500
Shareholding as a % of total no. of shares (calculated as per SCRR, 1957) (VIII) As a % of (A+B+C2)	14.1	0.41	0.12	0.63	5.77	4.98	0.29
Number of Voting I	Rights held in eac	h class of secu	rities (IX)	•			
Class eg:X	1409850	40500	12000	62500	577000	498000	28500
Class eg:y							
Total	1409850	40500	12000	62500	577000	498000	28500
Total as a % of Total Voting rights	14.1	0.41	0.12	0.63	5.77	4.98	0.29
No. Of Shares Underlying Outstanding convertible securities (X)							
No. of Shares Underlying Outstanding Warrants (Xi)							
No. Of Shares Underlying Outstanding convertible securities and No. Of Warrants (Xi) (a)							



			Shareholding Patte	ern Report_31.03.2021.	html		
Shareholding , as a % assuming full conversion of convertible securities (as a percentage of diluted share capital) (XI)= (VII)+(Xi)(a) As a % of (A+B+C2)	14.1	0.41	0.12	0.63	5.77	4.98	0.29
Number of Locked	in shares (XII)	•					•
No. (a)							
As a % of total Shares held (b)							
Number of Shares	pledged or otherv	wise encumbere	ed (XIII)				
No. (a)							
As a % of total Shares held (b)							
Number of equity shares held in dematerialized form (XIV)	1409850	40500	12000	62500	577000	498000	28500
Reason for not prov	viding PAN	_	_	_	_	_	_
Reason for not providing PAN							
Shareholder type	Promoter Group	Promoter Group	Promoter Group	Promoter Group	Promoter Group	Promoter Group	Promoter Group

Individuals/Hindu undivided Family						
Searial No.						
Name of the Shareholders (I)	Click here to go back					
PAN (II)	Total					
No. of fully paid up equity shares held (IV)	6593450					
No. Of Partly paid- up equity shares held (V)						
No. Of shares underlying Depository Receipts (VI)						
Total nos. shares held (VII) = (IV)+ (V)+ (VI)	6593450					
Shareholding as a % of total no. of shares (calculated as per SCRR, 1957) (VIII) As a % of (A+B+C2)	65.93					
Number of Voting I	Rights held in each class of securities (IX)					
Class eg:X	6593450					
Class eg:y						
Total	6593450					
Total as a % of Total Voting rights	65.93					
No. Of Shares Underlying Outstanding convertible securities (X)						
No. of Shares Underlying Outstanding Warrants (Xi)						
No. Of Shares Underlying Outstanding convertible securities and No. Of Warrants (Xi) (a)						

Shareholding , as a % assuming full conversion of convertible securities (as a percentage of diluted share capital) (XI)= (VII)+(Xi)(a) As a % of (A+B+C2)	65.93
Number of Locked	in shares (XII)
No. (a)	
As a % of total Shares held (b)	
Number of Shares	pledged or otherwise encumbered (XIII)
No. (a)	
As a % of total Shares held (b)	
Number of equity shares held in dematerialized form (XIV)	6593450
Reason for not prov	viding PAN
Reason for not providing PAN	
Shareholder type	

		Any Ot	her (specify)		
Searial No.	1	2	3	4	
Category	Bodies Corporate	Bodies Corporate	Bodies Corporate	Bodies Corporate	Click here to go back
Name of the Shareholders (I)	3M CONSULTANTS PRIVATE LIMITED	FUTURE INFRAESTATES PRIVATE LIMITED	INDO THAI WEALTH MANAGEMENT PRIVATE LIMITED	CITADEL REAL ESTATES PRIVATE LIMITED	
PAN (II)	AAACZ4167C	AABCF6116G	AABCI7733G	AAECC1582G	Total
No. of the Shareholders (I)	1	1	1	1	4
No. of fully paid up equity shares held (IV)	38500	51000	135000	271097	495597
No. Of Partly paid- up equity shares held (V)					
No. Of shares underlying Depository Receipts (VI)					
Total nos. shares held (VII) = (IV)+ (V)+ (VI)	38500	51000	135000	271097	495597
Shareholding as a % of total no. of shares (calculated as per SCRR, 1957) (VIII) As a % of (A+B+C2)	0.39	0.51	1.35	2.71	4.96
Number of Voting I	Rights held in each class	s of securities (IX)			
Class eg: X	38500	51000	135000	271097	495597
Class eg:y					
Total	38500	51000	135000	271097	495597
Total as a % of Total Voting rights	0.39	0.51	1.35	2.71	4.96
No. Of Shares Underlying Outstanding convertible securities (X)					
No. of Shares Underlying Outstanding Warrants (Xi)					



			• • =		
No. Of Shares Underlying Outstanding convertible securities and No. Of Warrants (Xi) (a)					
Shareholding , as a % assuming full conversion of convertible securities (as a percentage of diluted share capital) (XI)= (VII)+(X) As a % of (A+B+C2)	0.39	0.51	1.35	2.71	4.96
Number of Locked	l in shares (XII)				
No. (a)					
As a % of total Shares held (b)					
Number of Shares	pledged or otherwise en	ncumbered (XIII)		_	
No. (a)					
As a % of total Shares held (b)					
Number of equity shares held in dematerialized form (XIV)	38500	51000	135000	271097	495597
Reason for not pro-	viding PAN				-
Reason for not providing PAN					
Shareholder type	Promoter Group	Promoter Group	Promoter Group	Promoter Group	



Searial No.	1	
Name of the Shareholders (I)	SYAMALA MARUPUDI	Click here to go back
PAN (II)	AOPPM8421G	Total
No. of fully paid up equity shares held (IV)	156439	156439
No. Of Partly paid- up equity shares held (V)		
No. Of shares underlying Depository Receipts (VI)		
Total nos. shares held (VII) = (IV)+ (V)+ (VI)	156439	156439
Shareholding as a % of total no. of shares (calculated as per SCRR, 1957) (VIII) As a % of (A+B+C2)	1.56	1.56
Number of Voting F	Rights held in each class of securities (IX)	
Class eg: X	156439	156439
Class eg:y		
Total	156439	156439
Total as a % of Total Voting rights	1.56	1.56
No. Of Shares Underlying Outstanding convertible securities (X)		
No. of Shares Underlying Outstanding Warrants (Xi)		
No. Of Shares Underlying Outstanding convertible securities and No. Of Warrants (Xi) (a)		

		Shareholding Pattern Report_31.03	.2021.html
Shareholding , as a % assuming full conversion of convertible securities (as a percentage of diluted share capital) (XI)= (VII)+(X) As a % of (A+B+C2)	1.56		1.56
Number of Locked	in shares (XII)		
No. (a)			
As a % of total Shares held (b)			
Number of equity shares held in dematerialized form (XIV)	156439		156439
Reason for not pro	viding PAN		L
Reason for not providing PAN			

	•	Other (spec		
1	2	3	4	
Bodies Corporate	Clearing Members	HUF	Non-Resident Indian (NRI)	
Category	Category	Category	Category	
				Click here to go back
				Total
28	33	84	22	167
60415	63116	121483	14678	259692
60415	63116	121483	14678	259692
0.6	0.63	1.21	0.15	2.59
Rights held in each cla	ss of securities (IX)			•
60415	63116	121483	14678	259692
60415	63116	121483	14678	259692
0.6	0.63	1.21	0.15	2.59
	Bodies Corporate Category 28 60415 60415 60415 0.6 Rights held in each cla 60415 60415	Bodies CorporateClearing MembersCategoryCategory28336041563116604156311660415631160.60.63Rights held in each class of securities (IX)604156311660415631166041563116	Bodies Corporate Clearing Members HUF Category Category Category Image: Corporate Category Category Category Category Category Image: Corporate Image: Corporate Image: Corporate Category Image: Corporate Image: Corporate Image: Corporate 28 33 84 Image: Corporate Image: Corporate 60415 63116 121483 Image: Corporate Image: Corporate Image: Corporate 60415 63116 121483 Image: Corporate Image: Corporat Image: Corporate Image:	Bodies Corporate Clearing Members HUF Non-Resident Indian (NRI) Category Category Category Category Category Category Category Category Category Category 28 33 84 22 60415 63116 121483 14678 60415 63116 121483 14678 60415 63116 121483 14678 60415 63116 121483 14678 60415 63116 121483 14678 0.6 0.63 1.21 0.15 Sights held in each class of securities (IX) 121483 14678 60415 63116 121483 14678 60415 63116 121483 14678

		Of lat of la		JOI (_J 1.00.202 1.1101)	
Underlying Outstanding convertible securities and No. Of Warrants (Xi) (a)					
Shareholding , as a % assuming full conversion of convertible securities (as a percentage of diluted share capital) (XI)= (VII)+(X) As a % of (A+B+C2)	0.6	0.63	1.21	0.15	2.59
Number of Locked	in shares (XII)	·			
No. (a)					
As a % of total Shares held (b)					
Number of equity shares held in dematerialized form (XIV)	60415	63116	121483	14678	259692
Reason for not prov	viding PAN	·	<u> </u>		·
Reason for not providing PAN					



							significant be	neficial	owners							
	Details of the SBO					Details of the registered owner			Details of holding/ exercise of right of the SBO in the reporting company, whether direct or indirect*:				Date of			
Sr. No.	Name	PAN	Passport No. in case of a foreign national	Nationality	Nationality (Applicable in case of Any other is selected)	Name	PAN	Passport No. in case of a foreign national		Nationality (Applicable in case of Any other is selected)	Whethe	voting rights	Rights on	Exercise of control	Exercise of significant influence	creation / acquisition of significant beneficial interest
1	Parasmal Doshi	AERPD3255P		India		Paras Doshi (HUF)	AADHP6360F		India		1.6			No	No	24-12-2008
				_						Total:	1.6	0	0		_	
2	Dhanpal Doshi	ABZPD4781D		India		Dhanpal Doshi (HUF)	AAAHD8236K		India		2.53			No	No	21-02-2009
3	Dhanpal Doshi	ABZPD4781D		India		Future Infraestates Private Limited	AABCF6116G		India		0.51			No	No	18-02-2019
	Total: 3.04 0 0															