General information about company	
Scrip code	533676
NSE Symbol	INDOTHAI
MSEI Symbol	NOTLISTED
ISIN	INE337M01013
Name of the company	INDO THAI SECURITIES LIMITED
Whether company is SME	No
Class of Security	Equity Shares
Type of report	Quarterly
Quarter Ended / Half year ended/Date of Report (For Prelisting / Allotment)	31-12-2020
Date of allotment / extinguishment (in case Capital Restructuring selected) / Listing Date	
Shareholding pattern filed under	Regulation 31 (1) (b)
Whether the listed entity is Public Sector Undertaking (PSU)?	No



	Declara	tion			
Sr. No.	Particular	Yes/No	Promoter and Promoter Group	Public shareholder	Non Promoter- Non Public
1	Whether the Listed Entity has issued any partly paid up shares?	No	No	No	No
2	Whether the Listed Entity has issued any Convertible Securities ?	No	No	No	No
3	Whether the Listed Entity has issued any Warrants ?	No	No	No	No
4	Whether the Listed Entity has any shares against which depository receipts are issued?	No	No	No	No
5	Whether the Listed Entity has any shares in locked-in?	No	No	No	No
6	Whether any shares held by promoters are pledge or otherwise encumbered?	No	No		
7	Whether company has equity shares with differential voting rights?	No	No	No	No
8	Whether the listed entity has any significant beneficial owner?	Yes			



		Tab	ole I - Sur	nmary	Statement	holding (of specified sec	urities			
	Category	Nos. Of	No. of fully paid	No. Of Partly paid-up	No. Of shares	Total nos. shares	Shareholding as a % of total no. of	Number of Voting Rights held in each class of securities (IX)			
Category (I)	of shareholder	shareholders	up equity	equity	underlying Depository	held (VII) = (IV) +	shares (calculated as per SCRR,	No of Voti	ng (XIV	/) Rights	Total as
	(II)	(III)	shares held (IV)	shares held (V)	Receipts (VI)		1957) (VIII) As a % of (A+B+C2)	Class eg: X	Class eg:y	Total	a % of (A+B+0
(A)	Promoter & Promoter Group	18	7089047	0	0	7089047	70.8905	7089047	0	7089047	70.890
(B)	Public	3903	2910953	0	0	2910953	29.1095	2910953	0	2910953	29.109
(C)	Non Promoter- Non Public	0		0	0	0	0	0	0	0	0
(C1)	Shares underlying DRs	0	0	0	0		NA	0	0	0	0
(C2)	Shares held by Employee Trusts	0	0	0	0		0	0	0		0
	Total	3921	1000000	0	0	1000000	100	1000000		1000000	100





Table I - Summary	Statement	holding o	of specified	securities

	-	-								-	
Category Category of		No. Of Shares Underlying Outstanding	No. of Shares Underlying	No. Of Shares Underlying Outstanding convertible	Shareholding , as a % assuming full conversion of convertible securities (as a percentage of diluted	Loci	nber of ked in es (XII)	Shar pledg othe	ged or rwise ımbered	Number of equity shares held in	
(I)	shareholder Outstand (II)	convertible securities	Outstanding Warrants (Xi)	securities and No. Of Warrants (Xi) (a)	share capital) (XI)= (VII)+(X) As a % of (A+B+C2)	No. (a)	As a % of total Shares held (b)	No. (a)	As a % of total Shares held (b)	dematerialized form (XIV)	
(A)	Promoter & Promoter Group	0	0	0	70.8905	0	0	0	0	7089047	
(B)	Public	0	0	0	29.1095	0	0	0	0	2910938	
(C)	Non Promoter- Non Public	0		0		0	0			0	
(C1)	Shares underlying DRs	0		0		0	0			0	
(C2)	Shares held by Employee Trusts	0	0	0	0	0	0			0	
	Total	0	0	0	100	0	0	0	0	9999985	



				No. Of	No. Of		Shareholding as a % of	Number of each class		Rights held arities (IX)	1 in
Sr.	Category & Name of the	Nos. Of shareholders	No. of fully paid up equity	Partly paid- up	shares underlying	Total nos. shares held (VII)	total no. of shares (calculated as	No of Voti	ng (XIV	V) Rights	Total as a
	Shareholders (I)	(III)	shares held (IV)	equity shares held (V)	Depository Receipts (VI)	= (IV)+ (V)+ (VI)	per SCRR,	Class eg: X	Class eg:y	Total	% of Total Voting rights
А	Table II - Statemer	nt showing sha	reholding pa	attern of	the Promoter	and Promo	ter Group	1		1	_
(1)	Indian										
(a)	Individuals/Hindu undivided Family	14	6593450			6593450	65.93	6593450		6593450	65.93
(d)	Any Other (specify)	4	495597			495597	4.96	495597		495597	4.96
Sub-Total (A)(1)		18	7089047			7089047	70.89	7089047		7089047	70.89
(2)	Foreign										
Total Shareholding of Promoter and Promoter Group (A)= (A)(1)+(A) (2)		18	7089047			7089047	70.89	7089047		7089047	70.89
В	Table III - Stateme	ent showing sh	areholding p	attern of	the Public sl	nareholder					
(1)	Institutions										
(3)	Non-institutions										
(a(i))	Individuals - i. Individual shareholders holding nominal share capital up to Rs. 2 lakhs.	3709	2056819			2056819	20.57	2056819		2056819	20.57
(a(ii))	Individuals - ii. Individual shareholders holding nominal share capital in excess of Rs. 2 lakhs.	16	597089			597089	5.97	597089		597089	5.97
(e)	Any Other (specify)	178	257045			257045	2.57	257045		257045	2.57
Sub-Total (B)(3)		3903	2910953			2910953	29.11	2910953		2910953	29.11

	Shareholding Pattern Report_31.12.2020.html											
Total Public Shareholding (B)=(B)(1)+ (B)(2)+(B) (3)		3903	2910953			2910953	29.11	2910953		2910953	29.11	
С	Table IV - Stateme	nt showing sha	areholding pa	attern of	the Non Prop	moter- Non	Public sharehold	ler		-		
Total (A+B+C2)		3921	10000000			10000000	100	10000000		10000000	100	
Total (A+B+C)		3921	10000000			10000000	100	10000000		10000000	100	

Ta	ble II - Stat	ement show	wing shareholdi	ng pattern of the Promo	ter aı	nd Pro	mote	er Grou	ıp
0	No. Of Shares Underlying	No. of Shares Underlying	No. Of Shares Underlying Outstanding	Shareholding, as a % assuming full conversion of convertible securities (as a	Loc	nber of ked in es (XII)	Shar pled othe	ged or rwise umbered	Number of equity shares held in
Sr.	Outstanding convertible securities (X)	Outstanding Warrants (Xi)	convertible securities and No. Of Warrants (Xi) (a)	percentage of diluted share capital) (XI)= (VII)+(X) As a % of (A+B+C2)	No. (a)	As a % of total Shares held (b)	No. (a)	As a % of total Shares held (b)	form (XIV)
А	Table II - State	ement showing	g shareholding patter	rn of the Promoter and Promoter	Group)			
(1)	Indian								
(a)				65.93					6593450
(d)				4.96					495597
Sub-Total (A) (1)				70.89					7089047
(2)	Foreign					•	-		
Total Shareholding of Promoter and Promoter Group $(A)=$ (A)(1)+(A)(2)				70.89					7089047
В	Table III - Sta	tement showir	ng shareholding patte	ern of the Public shareholder		1		1	1
(1)	Institutions								
(3)	Non-institution	IS							
(a(i))				20.57					2056804
(a(ii))				5.97					597089
(e)				2.57					257045
Sub-Total (B) (3)				29.11					2910938
Total Public Shareholding (B)=(B)(1)+ (B)(2)+(B)(3)				29.11					2910938
С	Table IV - Sta	tement showi	ng shareholding patte	ern of the Non Promoter- Non Pr	ublic sl	nareholde	er	<u>.</u>	•
Total (A+B+C2)				100					9999985
Total (A+B+C				100					9999985



Shareholding Pattern Report_31.12.2020.html	
---	--


		J			
L .					
)					

		Individu	als/Hindu un	divided Fami	ly		
Searial No.	1	2	3	4	5	6	7
Name of the Shareholders (I)	DHANPAL DOSHI HUF	PARAS DOSHI HUF	RAJMATI HINGED	SADHANA DOSHI	DHANPAL DOSHI	SUBHASH JAIN	PARASMAL DOSHI
PAN (II)	AAAHD8236K	AADHP6360F	AAGPH6216D	ABZPD4779K	ABZPD4781D	AEGPJ5003C	AERPD3255
No. of fully paid up equity shares held (IV)	252900	159500	47400	1045000	1265000	29400	1165900
No. Of Partly paid- up equity shares held (V)							
No. Of shares underlying Depository Receipts (VI)							
Total nos. shares held (VII) = (IV)+ (V)+ (VI)	252900	159500	47400	1045000	1265000	29400	1165900
Shareholding as a % of total no. of shares (calculated as per SCRR, 1957) (VIII) As a % of (A+B+C2)	2.53	1.6	0.47	10.45	12.65	0.29	11.66
Number of Voting I	Rights held in each cl	ass of securities (I	X)				
Class eg:X	252900	159500	47400	1045000	1265000	29400	1165900
Class eg:y							
Total	252900	159500	47400	1045000	1265000	29400	1165900
Total as a % of Total Voting rights	2.53	1.6	0.47	10.45	12.65	0.29	11.66
No. Of Shares Underlying Outstanding convertible securities (X)							
No. of Shares Underlying Outstanding Warrants (Xi)							
No. Of Shares Underlying Outstanding convertible securities and No. Of Warrants (Xi) (a)							



			Shareholding Patter	n Report_31.12.2020.h	tml		
Shareholding , as a % assuming full conversion of convertible securities (as a percentage of diluted share capital) (XI)= (VII)+(Xi)(a) As a % of (A+B+C2)	2.53	1.6	0.47	10.45	12.65	0.29	11.66
Number of Locked	in shares (XII)	•					
No. (a)							
As a % of total Shares held (b)							
Number of Shares	pledged or otherwise	encumbered (XIII)	•	•	•	•
No. (a)							
As a % of total Shares held (b)							
Number of equity shares held in dematerialized form (XIV)	252900	159500	47400	1045000	1265000	29400	1165900
Reason for not prov	viding PAN						
Reason for not providing PAN							
Shareholder type	Promoter	Promoter	Promoter Group	Promoter Group	Promoter	Promoter Group	Promoter

		Ind	lividuals/Hindu ur	ndivided Fami	ly			
Searial No.	8	9	10	11	12	13	14	
Name of the Shareholders (I)	VARSHA DOSHI	VIJAYA JAIN	CHANDRA SHEKHAR DOSHI	NIVYA DOSHI	NISHIT DOSHI	SARTHAK DOSHI	KUSUM DOSHI	
PAN (II)	AGEPD8920C	AIZPJ5676L	ALDPD6454F	AQDPD3053D	AQDPD3054E	AQDPD3055F	BESPD9378	
No. of fully paid up equity shares 1409850 40500 held (IV)		40500	12000	62500	577000	498000	28500	
No. Of Partly paid- up equity shares held (V)								
No. Of shares underlying Depository Receipts (VI)								
Total nos. shares held (VII) = (IV)+ (V)+ (VI)	1409850	40500	12000	62500	577000	498000	28500	
Shareholding as a % of total no. of shares (calculated as per SCRR, 1957) (VIII) As a % of (A+B+C2)	14.1	0.41	0.12	0.63	5.77	4.98	0.29	
Number of Voting H	Rights held in eac	h class of secu	rities (IX)					
Class eg:X	1409850	40500	12000	62500	577000	498000	28500	
Class eg:y								
Total	1409850	40500	12000	62500	577000	498000	28500	
Total as a % of Total Voting rights	14.1 0.41		0.12	0.63	5.77	4.98	0.29	
No. Of Shares Underlying Outstanding convertible securities (X)								
No. of Shares Underlying Outstanding Warrants (Xi)								
No. Of Shares Underlying Outstanding convertible securities and No. Of Warrants (Xi) (a)								



			Shareholding Patte	rn Report_31.12.2020.h	tml		
Shareholding , as a % assuming full conversion of convertible securities (as a percentage of diluted share capital) (XI)= (VII)+(Xi)(a) As a % of (A+B+C2)	14.1	0.41	0.12	0.63	5.77	4.98	0.29
Number of Locked	in shares (XII)	•	•				•
No. (a)							
As a % of total Shares held (b)							
Number of Shares	pledged or otherv	vise encumbere	ed (XIII)	•		•	-
No. (a)							
As a % of total Shares held (b)							
Number of equity shares held in dematerialized form (XIV)	1409850	40500	12000	62500	577000	498000	28500
Reason for not prov	viding PAN						
Reason for not providing PAN							
Shareholder type	Promoter Group	Promoter Group	Promoter Group	Promoter Group	Promoter Group	Promoter Group	Promoter Group

Individuals/Hindu undivided Family								
Searial No.								
Name of the Shareholders (I)	Click here to go back							
PAN (II)	Total							
No. of fully paid up equity shares held (IV)	6593450							
No. Of Partly paid- up equity shares held (V)								
No. Of shares underlying Depository Receipts (VI)								
Total nos. shares held (VII) = (IV)+ (V)+ (VI)	6593450							
Shareholding as a % of total no. of shares (calculated as per SCRR, 1957) (VIII) As a % of (A+B+C2)	65.93							
Number of Voting I	Rights held in each class of securities (IX)							
Class eg:X	6593450							
Class eg:y								
Total	6593450							
Total as a % of Total Voting rights	65.93							
No. Of Shares Underlying Outstanding convertible securities (X)								
No. of Shares Underlying Outstanding Warrants (Xi)								
No. Of Shares Underlying Outstanding convertible securities and No. Of Warrants (Xi) (a)								

Shareholding , as a % assuming full conversion of convertible securities (as a percentage of diluted share capital) (XI)= (VII)+(Xi)(a) As a % of (A+B+C2)	65.93
Number of Locked	in shares (XII)
No. (a)	
As a % of total Shares held (b)	
Number of Shares	pledged or otherwise encumbered (XIII)
No. (a)	
As a % of total Shares held (b)	
Number of equity shares held in dematerialized form (XIV)	6593450
Reason for not pro-	viding PAN
Reason for not providing PAN	
Shareholder type	



		Any Ot	her (specify)		
Searial No.	1	2	3	4	
Category	Bodies Corporate	Bodies Corporate	Bodies Corporate	Bodies Corporate	Click her to go back
Name of the Shareholders (I)	3M CONSULTANTS PRIVATE LIMITED	FUTURE INFRAESTATES PRIVATE LIMITED	INDO THAI WEALTH MANAGEMENT PRIVATE LIMITED	CITADEL REAL ESTATES PRIVATE LIMITED	
PAN (II)	AAACZ4167C	AABCF6116G	AABCI7733G	AAECC1582G	Total
No. of the Shareholders (I)	1	1	1	1	4
No. of fully paid up equity shares held (IV)	38500	51000	135000	271097	495597
No. Of Partly paid- up equity shares held (V)					
No. Of shares underlying Depository Receipts (VI)					
Total nos. shares held (VII) = (IV)+ (V)+ (VI)	38500	51000	135000	271097	495597
Shareholding as a % of total no. of shares (calculated as per SCRR, 1957) (VIII) As a % of (A+B+C2)	0.39	0.51	1.35	2.71	4.96
Number of Voting	Rights held in each class	s of securities (IX)		•	
Class eg: X	38500	51000	135000	271097	495597
Class eg:y					
Total	38500	51000	135000	271097	495597
Total as a % of Total Voting rights	0.39	0.51	1.35	2.71	4.96
No. Of Shares Underlying Outstanding convertible securities (X)					
No. of Shares Underlying Outstanding Warrants (Xi)					



No. Of Shares Underlying Outstanding convertible securities and No. Of Warrants (Xi) (a)					
Shareholding , as a % assuming full conversion of convertible securities (as a percentage of diluted share capital) (XI)= (VII)+(X) As a % of (A+B+C2)	0.39	0.51	1.35	2.71	4.96
Number of Locked	in shares (XII)				-
No. (a)					
As a % of total Shares held (b)					
Number of Shares	pledged or otherwise en	cumbered (XIII)			
No. (a)					
As a % of total Shares held (b)					
Number of equity shares held in dematerialized form (XIV)	38500	51000	135000	271097	495597
Reason for not prov	viding PAN				-
Reason for not providing PAN					
Shareholder type	Promoter Group	Promoter Group	Promoter Group	Promoter Group	



es Corporate gory	2 Clearing Members Category 31 21927	3 HUF Category 94	4 Non-Resident Indian (NRI) Category	Click here to go back
gory	Category 31	Category	Category	
	31			
15		94		
15		94		Total
15		94		
15	21927		25	178
		133548	21425	257045
15	21927	133548	21425	257045
	0.22	1.34	0.21	2.57
held in each class	of securities (IX)	1		1
5	21927	133548	21425	257045
15	21927	133548	21425	257045
	0.22	1.34	0.21	2.57
ŀ;	5	held in each class of securities (IX) 5 21927 5 21927	held in each class of securities (IX) 5 21927 5 21927 5 21927	held in each class of securities (IX) 5 21927 133548 21425 5 21927 133548 21425

				01_01.12.2020.11011	
Underlying Outstanding convertible securities and No. Of Warrants (Xi) (a)					
Shareholding, as a % assuming full conversion of convertible securities (as a percentage of diluted share capital) (XI)= (VII)+(X) As a % of (A+B+C2)	0.8	0.22	1.34	0.21	2.57
Number of Locked	in shares (XII)		•	·	•
No. (a)					
As a % of total Shares held (b)					
Number of equity shares held in dematerialized form (XIV)	80145	21927	133548	21425	257045
Reason for not pro-	viding PAN				
Reason for not providing PAN					



							significant be	neficial	owners							
	Details of the SBO					Details of the					Details of holding/ exercise of right of the SBO in the reporting company, whether direct or indirect*:				Date of	
Sr.			Passport No. in		Nationality			Passport		Nationality	Whethe	r by virt			Γ	creation / acquisition
No.	Name	PAN	case of a foreign national	Nationality	(Applicable in case of Any other is selected)	Name	PAN	No. in case of a foreign national	Nationality	(Applicable in case of Any other is selected)	Shares	Voting rights	Rights on distributable dividend or any other distribution	Exercise of control	Exercise of significant influence	of significant beneficial interest
1	Parasmal Doshi	AERPD3255P		India		Paras Doshi (HUF)	AADHP6360F		India		1.6			No	No	24-12-2008
										Total:	1.6	0	0			
2	Dhanpal Doshi	ABZPD4781D		India		Dhanpal Doshi (HUF)	AAAHD8236K		India		2.53			No	No	21-02-2009
3	Dhanpal Doshi	ABZPD4781D		India		Future Infraestates Private Limited	AABCF6116G		India		0.51			No	No	18-02-2019
	Total: 3.04 0 0															